

As recommended by gov.uk

Home Learning Pack Year 1

Autumn 2







Take a picture while you work through this booklet and tweet us @ClassroomSecLtd using the hashtags #CSKids and #HomeLearningHero to be in with a chance of winning a month's subscription to classroomsecrets.co.uk.

The Alphabet

1. Look at the letter in the box.



Which letters below come before it in the alphabet? Circle them.

k

2. Look at the first letter of each word below. Which word would come last if they were put in alphabetical order? Underline it.

> big from dog cat egg

3. The words on the list below are in alphabetical order:

she, under, very, what

The word 'that' should go after 'under' and before 'very'.

Is Ali correct? Explain how you know.

Capital Letters to Start Sentences

1. From the word bank, choose the best word to start each sentence.						
	come	draw	when			
Remember to add the capital letter.						
to my house and play with my toys.						
a green bird sitting in a tree.						
2. Put an 'X' next to the sentence that uses capital letters correctly.						
A. last week I went to	o the swimn	ning pool.				
B. Last week I went to the swimming pool.						
C. last week I Went to the swimming pool.						
3. Write a sentence about the picture using the word bank to help you.						
			likes			
	7	·	songs			
			and sing	_		
	₹ 4	L	<u> </u>	_		

Recognising Sentences

1. Jen	thinks sentence C has the most mistakes. Is she corre	ect?
A.	The frog is in the pond it is green	
В.	the frog is in the pond. It is green	
C.	The frog is in the pond It is green.	
D.	The frog is in the pond. It is green.	
2. For incorr	each pair of sentences, put a cross (x) in the box to s	how if they are correct or
		correct incorrect
A.	My cat is happy She likes to sit on my lap	
В.	My cat is happy. She likes to sit on my lap	
C.	My Cat is happy. she likes to sit on my lap.	
D.	My cat is black. She likes to sit on my lap.	
3. Rev	rite the pairs of sentences below and add full stops o	r capital letters.
	A. i like to eat fruit. i love oranges.	
	B. The car drove fast It was blue	
	C. He kicked the ball it went in the road.	

Verbs

1. Circle the word or picture below which does not show an action.

catch smile




windy



2. True or false? All of the words below are verbs.



3. Two children are thinking of verbs.



Who is wrong? Explain how you know.

What are Adjectives?

1. Circle all of the adjectives that could be used to describe food.

tasty play

fast yummy sour

> table sweet

juicy slow happy



2. Match the adjectives to the image they are describing.

soft

smooth





hard

cute

3. Using the words below, complete the phrase in as many ways as possible. Only choose words that make sense.

tractor the



big	slow	fun
rich	sad	fat
soft	loud	long

Noun or Verb?							
1. Sort the words into the table.							
	Verb	Noun					
playing	cooker	boy	making				
bird	drinking	sing	cat				
2. Write a verb and a noun for each picture.							
Α.	Ma	В.	0 0				
	No.						
verb:	noun:	verb:	noun:				

3. Anam is thinking of a word.



My word is a noun. It begins with 'd' and has four letters.

What could Anam's word be?

Find 2 possibilities.

A.

В.

Phonics – Phase 4 – Reading CVCC/CCVC Words

Read the words and draw a line to the matching picture.

hump

tent

flag

plur

.














© Classroom Secrets Limited 2020

Phonics – Phase 4 – Writing CVCC/CCVC Words

Segment the sounds and then write the word on the line.





Phonics – Phase 4 – Reading Tricky Words

little when like Read the 'tricky' words in red to an adult. Draw a line to its matching pair. there Were there little when Were like



© Classroom Secrets Limited 2020

Phonics – Phase 4 – Writing Tricky Words

Cover it up then see if you can write it correctly on the line. Read the tricky word to an adult. what come said one out



Zack has a curl in his beard.








The fast train went to Blackpool.

Max had lots of hot chips at the funfair.



© Classroom Secrets Limited 2020